
The operational-reliability assessment of a power supply for the alarm system of a transport facility

Adam ROSIŃSKI

Online: http://www.jmee.tu.koszalin.pl/download_article/jmee_2017_01_095100.pdf

Cite this article as:

Rosiński A. The operational-reliability assessment of a power supply for the alarm system of a transport facility. Journal of Mechanical and Energy Engineering, Vol. 1(41), No. 1, 2017, pp. 95-100.



Journal of Mechanical and Energy Engineering

ISSN (Print): 2544-0780 ISSN (Online): 2544-1671 Volume: 1(41) Number: 1 Year: 2017 Pages: 95-100

Article Info:

Received 4 April 2017 Accepted 16 May 2017

Open Access

This article is distributed under the terms of the Creative Commons Attribution 4.0 (CC BY 4.0) International License (http://creativecommons.org/licenses/by/4.0/), which permits unrestricted use, distribution, and reproduction in any medium, provided you give appropriate credit to the original author(s) and the source, provide a link to the Creative Commons license, and indicate if changes were made.

THE OPERATIONAL-RELIABILITY ASSESSMENT OF A POWER SUPPLY FOR THE ALARM SYSTEM OF A TRANSPORT FACILITY

Adam ROSIŃSKI1*

^{1*} Faculty of Transport, Department of Telecommunications in Transport, Warsaw University of Technology, ave. Koszykowa 75, 00-662 Warsaw, Poland, e-mail: adro@wt.pw.edu.pl

(Received 4 April 2017, Accepted 16 May 2017)

Abstract: The following paper presents issues concerning a power supply for the alarm systems used in transport facilities. It describes the guidelines included in the polish standard PN-EN 50131-1:2009 "Systemy alarmowe – Systemy sygnalizacji włamania i napadu – Wymagania systemowe" (Alarm systems – intrusion and hold-up systems – system requirements), a power supply in particular. Then the operational-reliability assessment of a system consisting of a main power supply (230V AC power grid), redundant UPS and diesel generator was made. The aim of that was to obtain formulas for particular state probability values in a symbolic form (Laplace's). The further assessments taking other types of power supply into account will be presented in the forthcoming papers.

Keywords: alarm system, power supply, operation

1. INTRODUCTION

The State Security Center drafted the document entitled "Narodowy Program Ochrony Infrastruktury Krytycznej w Rzeczypospolitej Polskiej" (National Programme for Protection of Critical Infrastructure in Poland), that lists 11 particular subsystems of the critical infrastructure [14]. They are significant for normal operation of the state administration. The tasks carried out by them protect citizens against various threats (i.a. terrorist). The transport system is one of those subsystems. Therefore it is of prime importance to ensure safety of transport facilities, both stationary and mobile. The article puts pressure on operationalreliability issues [4,9,12] of a power supply for the alarm system of a transport facility [10].

The threat signaling system (i.e. electronic protection), depending on particular threats, consist of the following subsystems:

- intrusion and houl-up (SSWiN),
- fire signaling (SSP),
- access control (SKD),
- monitoring (CCTV),
- external area protection.

While facing numerous and various threats, it is important for the alarm system to provide as broad as possible counteractions and at the same time sustain the reasonable operational-reliability indicators.

One of the important aspects of this research is the assessment of a power supply for the alarm systems. Issues concerning reliability [1,3,21] in common power supply systems were outlined during the years in many references. However two of them are more significant than the others [2,20].

The reference [2] presents in details issues concerning the reliability of power systems. It shows a relation between system reliability and financial cost of its improvement. The reference also includes reliability models of power systems taking damage and repair intensities into account. The author also provides probability distributions of reliability indicators. One of the important conclusions are definitely the suggestion of reliability diagram that includes usability/unreliability states and diagram for exclusion of a device from the system during operation. It is particularly important in a view of practical applications of the over-mentioned considerations.

The reference [20] covers the reliability and quality of power supply systems. It provides a classifi-

cation of different types of power grids as well as operational-reliability calculations. Selected values of the reliability indicators are also included. They can be used in considerations covering the reliability and operation of similar types of power supply systems.

Utilization of different types of redundant power sources is described in details in references [22,23]. They cover the assessments of emergency power supply systems such as: UPS, diesel generators, ecofriendly PV and wind turbines. Analysis conducted on those solutions allows to formulate a conclusion that they increase the operational-reliability indicators.

Some references include the electromagnetic interferences and their influence on the surroundings [8,11,18]. Others presents powers supply systems in a legislative point of view [5,6]. However, there is an evident lack of detailed assessments of solutions to the power supply problem. Therefore this articles is meant to fill this gap.

2. POWER SUPPLY FOR ALARM SYSTEMS

One the most commonly used alarm system is the intrusion and hold-up system. Basic guidelines concerning the design and functionality of this system are included in the european standard EN 50131-1:2006 "Alarm systems – Intrusion and hold-up systems – Part 1: System requirements" (equivalent of polish standard PN-EN 50131-1:2009 "Systemy alarmowe - Systemy sygnalizacji włamania i napadu - Wymagania systemowe"). This elaboration includes i.a. list of basic components of the SSWiN:

- control panel,
- one or more sensors,
- one or more signalers and/or alarms transmission systems,
- main power supply,
- redundant power supply.

The design, installation and operation of the intrusion and hold-up system for facilities of the critical infrastructure requires wide knowledge and experience from the designer, installer and end-user. Therefore it is important to design the system with accordance to the guidelines included in the standards, and to obtain the satisfactory operational-reliability indicators at the same time.

Transport facilities considered as elements of critical infrastructure usually cover vast area and require the intrusion and hold-up system of a mixed structure. An example of such system is shown in Fig. 1. The main component is the control panel connected to various modules via digital transmission buses. Modules perform various functions depending on size and purpose of the protected facility, e.g.:

- increase number of inputs,
- increase number of outputs,

- grant supervision over controlled passages,
- grant wire-less connections.

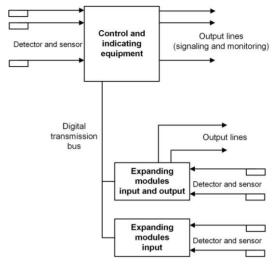


Fig. 1. Intrusion and hold-up systems of mixed structure

One of the most important issues during the design of the hard-wired intrusion and hold-up systems is the proper selection and design of the main and redundant power supply. The standard "Alarm systems – Intrusion and hold-up systems – Part 1: System requirements" [7] distinguish the following types of power supplies used in the intrusion and hold-up systems:

- type A: main and redundant power supply which is controlled and charged by intrusion and hold-up system (e.g. main power supply – power grid 230V AC; redundant power supply – battery charged by SSWiN),
- type B: main and redundant power supply which is not charged by intrusion and hold-up system (e.g. main power supply – power grid 230V AC; redundant power supply – battery, not charged),
- type C: main power supply of finite capacity (e.g. battery).

A type A power supply is shown in Fig. 2. This solution for the intrusion and hold-up system is characterized by the main power supply which is used during the normal operation. In case of impendency of the main power supply, an automatic switch to the redundant power supply occurs (UPS).

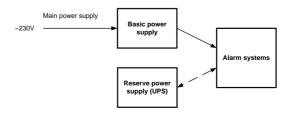


Fig. 2. Example of type A power supply for alarm system

During a long-time operation of a power supply of the alarm systems used in transport facilities [13], various factors can cause transition from complete usability into impendency over safety. In order to increase a probability of complete usability state, various solutions are employed. One of them is the introduction of an additional power source. Therefore, if apart from the main power supply from power grid 230V AC, there are redundant UPS and diesel generator, then a power supply system looks as shown in Fig. 3.

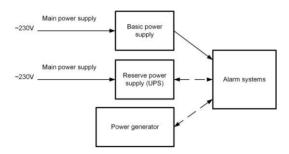


Fig. 3. Example of power supply systems with three power sources

While analyzing the power supply system shown in Fig. 3, one can conclude that its operationalreliability relations look like the diagram in Fig. 4.

The complete usability S_{PZ} , is a state in which all three power sources are available (main and two redundant). The impendency over safety S_{ZB1} , is a state in which the main power source, 230V AC, is impendent. The impendency over safety S_{ZB2} , is a state in which the main power source and the redundant UPS are impendent. The unreliability of safety S_B , is a state in which all three power sources are impendent.

While operating in the complete usability S_{PZ} , in case of a damage of the main power source, 230V AC, the transition into the impendency over safety S_{ZB1} occurs with the intensity λ_{ZB1} . While operating in the impendency over safety S_{ZB1} , the transition into the complete usability S_{PZ} is possible if measures aimed to restore the main power source, 230V AC, are employed.

While operating in the impendency over safety S_{ZB1} , in case of a damage of the redundant UPS, the transition into the impendency over safety S_{ZB2} occurs with the intensity λ_{ZB2} . While operating in the

impendency over safety S_{ZB2} , the transition into the impendency over safety S_{ZB1} is possible if measures aimed to restore the redundant UPS are employed.

While operating in impendency over safety S_{ZB2} , in case of damage of the diesel generator, transition into unreliability of safety S_B occurs with intensity λ_{ZB3} . While operating in unreliability of safety S_B , transition into impendency over safety S_{ZB2} is possible if measures aimed to restore the diesel generator are employed.

While operating in the impendency over safety S_{ZB2} , the transition into the complete usability S_{PZ} is possible in case of restoration of two power sources, i.e. main 230V AC and redundant UPS.

The system shown in Fig. 4 can be described using the following Kołmogorow-Chapman equations:

$$\begin{split} R_{0}^{'}(t) &= -\lambda_{ZB1} \cdot R_{0}(t) + \mu_{PZ1} \cdot Q_{ZB1}(t) + \mu_{B0} \cdot Q_{ZB2}^{'}(t) \\ Q_{ZB1}^{'}(t) &= \lambda_{ZB1} \cdot R_{0}(t) - \mu_{PZ1} \cdot Q_{ZB1}(t) - \lambda_{ZB2} \cdot Q_{ZB1}(t) + \\ &+ \mu_{PZ2} \cdot Q_{ZB2}(t) \end{split}$$

$$\begin{aligned} Q_{ZB2}(t) &= \lambda_{ZB2} \cdot Q_{ZB1}(t) - \mu_{PZ2} \cdot Q_{ZB2}(t) - \lambda_{ZB3} \cdot Q_{ZB2}(t) + \\ &+ \mu_{PZ3} \cdot Q_{B}(t) - \mu_{B0} \cdot Q_{ZB2}(t) \end{aligned}$$

$$Q_B(t) = \lambda_{ZB3} \cdot Q_{ZB2}(t) - \mu_{PZ3} \cdot Q_B(t)$$

Assuming the following initial conditions:

$$R_0(0) = 1$$

$$Q_{ZB1}(0) = Q_{ZB2}(0) = Q_B(0) = 0$$

and after the Laplace transformation, the following set of equations is obtained:

$$s \cdot R_{0}^{*}(s) - 1 = -\lambda_{ZB1} \cdot R_{0}^{*}(s) + \mu_{PZ1} \cdot Q_{ZB1}^{*}(s) + \mu_{B0} \cdot Q_{ZB2}^{*}(s)$$

$$s \cdot Q_{0}^{*}(s) - \lambda_{ZB1} \cdot Q_{0}^{*}(s) - \mu_{D2} \cdot Q_{0}^{*}(s) + \mu_{B0} \cdot Q_{2B2}^{*}(s) + \mu_$$

$$s \cdot \mathcal{Q}_{ZB1}(s) = \lambda_{ZB1} \cdot \kappa_0(s) - \mu_{PZ1} \cdot \mathcal{Q}_{ZB1}(s) - \lambda_{ZB2} \cdot \mathcal{Q}_{ZB1}(s) + \mu_{PZ2} \cdot \mathcal{Q}_{ZB2}^*(s)$$

$$s \cdot Q^*_{ZB2}(s) = \lambda_{ZB2} \cdot Q^*_{ZB1}(s) - \mu_{PZ2} \cdot Q^*_{ZB2}(s) - \lambda_{ZB3} \cdot Q^*_{ZB2}(s) + \mu_{PZ3} \cdot Q^*_{B}(s) - \mu_{B0} \cdot Q^*_{ZB2}(s)$$

$$s \cdot Q_{B}^{*}(s) = \lambda_{ZB3} \cdot Q_{ZB2}^{*}(s) - \mu_{PZ3} \cdot Q_{B}^{*}(s)$$

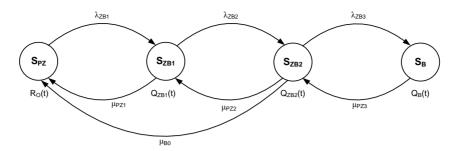


Fig. 4. Relations of power supply for intrusion and hold-up system

State probabilities of the highlighted states in a symbolic form (Laplace) look as follow:

 $\begin{aligned} R_0^*(s) &= \frac{b \cdot \lambda_{ZB3} \cdot \mu_{PZ3} - b \cdot c \cdot d \cdot s + d \cdot s \cdot \lambda_{ZB2} \cdot \mu_{PZ2}}{a \cdot b \cdot \lambda_{ZB3} \cdot \mu_{PZ3} - \lambda_{ZB1} \cdot \mu_{PZ1} \cdot \lambda_{ZB3} \cdot \mu_{PZ3} + a \cdot d \cdot s \cdot \lambda_{ZB2} \cdot \mu_{PZ2} + c \cdot d \cdot s \cdot \lambda_{ZB1} \cdot \mu_{PZ1} + d \cdot s \cdot \mu_{B0} \cdot \lambda_{ZB1} \cdot \lambda_{ZB2} - a \cdot b \cdot c \cdot d \cdot s \end{aligned}$

$$Q_{ZB1}^{*}(s) = \frac{\lambda_{ZB1} \cdot \lambda_{ZB3} \cdot \mu_{PZ3} - c \cdot d \cdot s \cdot \lambda_{ZB1}}{a \cdot b \cdot \lambda_{ZB3} \cdot \mu_{PZ3} - \lambda_{ZB1} \cdot \mu_{PZ1} \cdot \lambda_{ZB3} \cdot \mu_{PZ3} + a \cdot d \cdot s \cdot \lambda_{ZB2} \cdot \mu_{PZ2} + c \cdot d \cdot s \cdot \lambda_{ZB1} \cdot \mu_{PZ1} + d \cdot s \cdot \mu_{B0} \cdot \lambda_{ZB1} \cdot \lambda_{ZB2} - a \cdot b \cdot c \cdot d \cdot s$$

$$Q_{ZB_2}^*(s) = -\frac{d \cdot s \cdot \lambda_{ZB_1} \cdot \lambda_{ZB_2}}{a \cdot b \cdot \lambda_{ZB_3} \cdot \mu_{PZ_3} - \lambda_{ZB_1} \cdot \mu_{PZ_1} \cdot \lambda_{ZB_3} \cdot \mu_{PZ_3} + a \cdot d \cdot s \cdot \lambda_{ZB_2} \cdot \mu_{PZ_2} + c \cdot d \cdot s \cdot \lambda_{ZB_1} \cdot \mu_{PZ_1} + d \cdot s \cdot \mu_{B_0} \cdot \lambda_{ZB_1} \cdot \lambda_{ZB_2} - a \cdot b \cdot c \cdot d \cdot s$$

$$Q_B^*(s) = -\frac{\lambda_{ZB1} \cdot \lambda_{ZB2} \cdot \lambda_{ZB3}}{a \cdot b \cdot \lambda_{ZB3} \cdot \mu_{PZ3} - \lambda_{ZB1} \cdot \mu_{PZ1} \cdot \lambda_{ZB3} \cdot \mu_{PZ3} + a \cdot d \cdot s \cdot \lambda_{ZB2} \cdot \mu_{PZ2} + c \cdot d \cdot s \cdot \lambda_{ZB1} \cdot \mu_{PZ1} + d \cdot s \cdot \mu_{B0} \cdot \lambda_{ZB1} \cdot \lambda_{ZB2} - a \cdot b \cdot c \cdot d \cdot s$$

where:

 $a = s + \lambda_{ZB1}$

$$b = s + \mu_{PZ1} + \lambda_{ZB2}$$

$$c = s + \mu_{PZ2} + \lambda_{ZB3} + \mu_{B0}$$

$$d = s + \mu_{PZ3}$$

In further analysis, formulas for state probabilities of: complete usability S_{PZ} , impendences over safety S_{ZB1} and S_{ZB2} as well as unreliability of safety S_B are obtained.

3. CONCLUSIONS

The analysis presented in this paper concerned power supply of the alarm systems that provide an adequate protection to transport facilities. Using the guidelines included in the standard "PN-EN 501311:2009: Alarm systems – Intrusion and hold-up systems – Part 1: System requirements", schemes for power supply system consisting of three subsystems: power grid 230V AC, redundant UPS and diesel generator were presented. The operational-reliability assessment of this power supply of the alarm system, made it possible to derive the set of equations. Using those equations, it is now possible to calculate the state probabilities of: complete usability S_{PZ} , impendences over safety S_{ZB1} and S_{ZB2} as well as unreliability of safety S_B . In the forthcoming considerations, an analysis taking other power supplies of the alarm systems into account are planned.

Nomenclature

Symbols

Symbo	13
t	– time, h
S_{PZ}	 complete usability
S_{ZB1}	 impendency over safety 1
S_{ZB2}	 impendency over safety 2
S_B	 unreliability of safety
$R_O(t)$	 complete usability state probability value
$Q_{ZBI}(t)$	- impendency over safety 1 state probability value
$Q_{ZB2}(t)$	- impendency over safety 2 state probability value
$Q_B(t)$	 unreliability of safety state probability value
$\mathcal{Q}^{B(i)}$	unrendomity of safety state probability value
Greek	
~	
Greek	letters
Greek	letters – transition intensity, 1/h
Greek λ μ	letters – transition intensity, 1/h – transition intensity, 1/h
Greek λ μ	letters – transition intensity, 1/h – transition intensity, 1/h – transition intensity from complete usability S _{PZ}
Greek λ μ λ_{ZB1}	 letters transition intensity, 1/h transition intensity, 1/h transition intensity from complete usability S_{PZ} into unreliability of safety S_{ZB1}

- S_{ZB2} into unreliability of safety S_B μ_{ZBI} – transition intensity from impendency over safety
- S_{ZBI} into complete usability S_{PZ} μ_{ZB2} – transition intensity from impendency over safety
 - transition intensity from impendency over safety
 S_{ZB2} into impendency over safety S_{ZB1}
- μ_{ZB3} transition intensity from unreliability of safety S_B into impendency over safety S_{ZB2}
- μ_{B0} transition intensity from impendency over safety S_{ZB2} into complete usability S_{PZ}

Subscripts

0

- complete usability
- ZB1 impendency over safety 1
- ZB2 impendency over safety 2

– unreliability of safety

Acronyms

- AC alternating current
- CCTV closed circuit television
- EN European standard
- PN Polish standard
- SKD access control system
- SSP fire signaling system
- $SSWiN-\ intrusion\ and\ hold-up\ system$
- UPS uninterruptible power supply

References

- Będkowski L., Dąbrowski T. (2006). The basis of exploitation, Part II: The basis of exploational reliability. Military University of Technology, Warsaw.
- Billinton R., Allan R. N. (1996). Reliability evaluation of power systems. Plenum Press, New York.
- Duer S., Zajkowski K., Duer R., Paś J. (2012). Designing of an effective structure of system for the maintenance of a technical object with the using information from an artificial neural network. *Neural Computing and Applications*, Vol. 23, No. 3, pp. 913-925.
- Dyduch J., Paś J., Rosiński A. (2011). The basic of the exploitation of transport electronic systems. Publishing House of Radom University of Technology, Radom.
- Krzykowski M. (2014). Protection of vulnerable customers of electricity and gaseous fuels – legal conditions. *Energy Policy Journal*, Vol. 17, No. 3, pp. 257-268.
- Krzykowski M. (2014). Rozstrzyganie sporów pomiędzy deweloperem a przedsiębiorstwem energetycznym na tle umów przyłączeniowych. W: Działalność deweloperska w praktyce obrotu gospodarczego. Wybrane zagadnienia (Królikowska-Olczak M., Bieranowski A., Zięty J., Red.) Warszawa, str. 331-344. (in Polish)
- PN-EN 50131-1:2009 (2009): Systemy alarmowe Systemy sygnalizacji włamania i napadu - Część 1: Wymagania systemowe. Polski Komitet Normalizacyjny. (in Polish)
- Paś J., Duer S. (2012). Determination of the impact indicators of electromagnetic interferences on computer information systems. *Neural Computing and Applications*, Vol. 23, No. 7, pp. 2143-2157.
- Paś J. (2015). Operation of electronic transportation systems. Publishing House University of Technology and Humanities, Radom.
- Paś J. (2015). Selected methods for increases reliability the of electronic systems security. *Journal of KONBiN*, Vol. 35, No. 1, pp. 147-156.
- Paś J. (2016). Shock a disposable time in electronic security systems. *Journal of KONBiN*, Vol. 35, No. 1, pp. 5-31.
- 12. Rosiński A. (2015). Modelling the maintenance process of transport telematics systems. Publishing House Warsaw University of Technology, Warsaw.
- Rosiński A. (2015). Reliability-exploitation analysis of power supply in transport telematics system. In: Proceedings of the European Safety and Reliability Conference ESREL 2014, Wroclaw, Poland, 14-18 September, (Nowakowski T., Młyńczak M., Jodejko-Pietruczuk A., Werbińska-Wojciechowska S., Eds.), CRC Press, pp. 343-347.
- 14. Rządowe Centrum Bezpieczeństwa (2013). Narodowy program ochrony infrastruktury krytycznej. Załącznik 1: Charakterystyka systemów infrastruktury krytycznej. Warszawa. (in Polish)
- 15. Siergiejczyk M., Chmiel J., Rosiński A. (2012). Reliability analysis of highway emergency response

systems. Journal of KONBiN, Vol. 24, No. 1., pp. 105-113.

- 16. Siergiejczyk M., Krzykowska K., Rosiński A. (2015). Reliability assessment of integrated airport surface surveillance system. In: Proceedings of the 10th International Conference on Dependability and Complex Systems DepCoS-RELCOMEX, Wroclaw, Poland, 29 June-3 July (Zamojski W., Mazurkiewicz J., Sugier J., Walkowiak T., Kacprzyk J.. Eds.) – Advances in intelligent systems and computing, Vol. 365, Springer, Berlin, pp. 435-443.
- Siergiejczyk M., Paś J., Rosiński A. (2014). Evaluation of safety of highway CCTV system's maintenance process. In: Telematics – support for transport (Mikulski J., Ed.) – *Communications in Computer and Information Science*, Vol. 471. Springer, Berlin and Heidelberg, pp. 69-79.
- Siergiejczyk M., Paś J., Rosiński A. (2016). Issue of reliability–exploitation evaluation of electronic transport systems used in the railway environment with consideration of electromagnetic interference. *IET Intelligent Transport Systems*, Vol. 10, No. 9, 587-593.
- Siergiejczyk M., Rosiński A., Krzykowska K. (2013). Reliability assessment of supporting satellite system EGNOS. In: New results in dependability and computer systems (Zamojski W., Mazurkiewicz J., Sugier J., Walkowiak T., Kacprzyk J., Eds.) – Advances in intelligent and soft computing, Vol. 224. Springer, Berlin, pp. 353-364.
- Sozański J. (1990). Reliability and operating quality of electric power system. Scientific-Technical Publishers, Warsaw 1990.
- 21. Verma A. K., Ajit S., Karanki D. R. (2010). *Reliability* and safety engineering. Springer, London.
- 22. Wiatr J., Miegon M. (2008). UPS power supplies and accumulator batteries in emergency power systems. MEDIUM Publishing House, Warsaw.
- 23. Wiatr J. (2009). *Generating sets in building emergency* power systems. MEDIUM Publishing House, Warsaw.

Biographical note



Adam Rosiński received his Ph.D. in technical sciences in the discipline Transportation at the Faculty of Transport Warsaw University of Technology, Warsaw, Poland, in 2007. He is currently an assistant professor in the Department of Telecommunications in Transport at the Faculty of Transport Warsaw

University of Technology. His research interests include Intelligent Transportation Systems, electronics (analog and digital) and issues related to reliability, exploitation, diagnostics and design of electronic security systems (intrusion detection, video surveillance systems, access control systems, fire alarm systems, voice evacuation systems, monitoring systems, systems integration), with special regard to their use in transport. He has academic achievements (as author or co-author) six books and over 100 articles, and many unique solutions in the field of security of a special nature.